
Evaluation Report

451



Danor Pleasantaire Model SD24-FVX Ventilation Fan

A Co-operative Program Between



DANOR PLEASANTAIRE MODEL SD24-FVX VENTILATION FAN

MANUFACTURER:

Canarm Limited 2157 Parkedale Avenue Brockville, Ontario K6V 5V6

DISTRIBUTORS:

1. Peavey Mart 2420 - 50 Avenue Red Deer, Alberta T4R 1M3

 Federated Cooperatives Ltd. Box 1050, 401 - 22nd St. E.
 Saskatoon, Saskatchewan S7K 3M9

Steinbach Mills
 P.O. Box 1089
 Steinbach, Manitoba R0A 2A0

 Peacock Equipment Ltd. 26311 - 30A Ave., Box 190 Aldergrove, B.C. VOX 1A0

RETAIL PRICE:

\$299.00 (September, 1985, f.o.b. Saskatoon, Saskatchewan).

SUMMARY OF RESULTS

TABLE 1. Danor Pleasantaire Model SD24-FVX Fan Performance at Typical Levels of Operation.

SETTING	STATIC I	PRESSURE (Pa)	AIR FLO	OW RATE (L/s)	POWER Consumption kWh	TOTAL EFFICIENCY %	FAN SPEED
Single	0.0	(0.0)	5500	(2600)	0.390	31	1136
Speed	0.05	(12.5)	5300	(2500)	0.395	35	1136
Direct	0.10	(24.9)	5100	(2400)	0.401	39	1132
	0.125	(31.1)	5000	(2360)	0.405	40	1130
	0.25	(62.3)	4320	(2040)	0.422	44	1125
Variable	0.0	(0.0)	5540	(2610)	0.405	30	1103
Maximum Range	0.05	(12.5)	5080	(2400)	0.409	31	1092
	0.10	(24.9)	4850	(2290)	0.417	33	1088
	0.125	(31.1)	4760	(2250)	0.422	34	1085
	0.25	(62.3)	4000	(1890)	0.445	36	1072
Variable Mid Range	0.0	(0.0)	4100	(1930)	0.400	12	873
	0.05	(12.5)	3670	(1730)	0.399	14	840
	0.10	(24.9)	3020	(1420)	0.406	14	800
	0.125	(31,1)	2570	(1210)	0.405	12	798
	0.25	(62.3)	1120	(527)	0.398	9	778
Variable	0.0	(0.0)	1810	(856)	0.281	2	495
Minimum	0.05	(12.5)	1080	(509)	0.282	3	489
Range	0.10	(24.9)	581	(274)	0.276	3	499
	0.125	(31.1)	405	(191)	0.276	2	504

RECOMMENDATIONS

It is recommended that the manufacturer consider:

Supplying a detailed operator's manual containing illustrations and information on general operation and installation, maintenance, rated performance, safety aspects and trouble shooting.

Senior Engineer: E. H. Wiens

Project Engineer: R. P. Atkins

THE MANUFACTURER STATES THAT

With regard to recommendation number:

Due to high quality fabrication, this piece of equipment is maintenance free. Because of instream air cooled design, our motor has long life at very low noise levels. The only care that must be given our fan is to keep it clean. In case of motor failure, the owner should contact the nearest service depot as outlined in the warranty card provided with each unit. Installation framing dimensions and power require, ments are supplied on all sales literature. Detailed wiring and hook-up instructions are packed with every fan and control.

GENERAL DESCRIPTION

The Danor Pleasantaire Model SD24-FVX ventilation fan is a 24 in (610 mm) diameter variable speed, direct drive, propeller type axial flow fan. It is primarily used in livestock and poultry barns as an exhaust fan located in the wall or ceiling.

The Danor Pleasantaire Model SD24-FVX is a flush mounted unit equipped with a mounting face plate, aluminum louvres and thermostat. The fan can be operated with either a single speed, two speed or variable speed control. An optional inlet guard grill is available but was not supplied. The 3 blade propeller and hub are made of aluminum and are mounted directly on a 0.33 hp (249 W), single phase, 230 V electric motor. The motor mount consists of a wire cage. The galvanized sheet metal housing and motor mounts have a baked enamel finish for corrosion protection.

FIGURE 1 shows the location of major components while detailed specifications are given in APPENDIX I.




FIGURE 1. Danor Pleasantaire Model SD24-FVX Ventilation Fan: (1) Motor Mount, (2) Louvres, (3) Mounting Face Plate.

SCOPE OF TEST

The Danor Pleasantaire Model SD24-FVX fan was tested in the inlet chamber setup (Figure 2) in accordance with test procedures developed by the Machinery Institute. The intent was to determine the performance of the fan in terms of air flow rate, static pressure, input power and total efficiency. The control units were not evaluated and were only used to set fan speed. The louvres were standard equipment and an integral part of the fan unit, so all tests were performed with the louvres in place.

Fan performance was determined at 230 V with the single and variable speed controls. With the Triac type variable speed control, fan performance was determined at the maximum setting, the mid-range setting and the minimum setting. The minimum setting was established by reducing the fan speed to the point where a static pressure of 0.125 in wg (31.1 Pa) could still be obtained.

The fan was also evaluated for ease of operation, operator safety and suitability of the operator's manual.

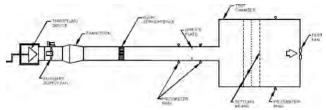


FIGURE 2. Schematic of Fan Test Apparatus - Inlet Chamber Setup.

RESULTS AND DISCUSSION

FAN PERFORMANCE

All fan performance results in this report are given at standard air¹ conditions so that direct comparisons can be made with other fan test reports. Fan performance under actual operating conditions could differ from these results by up to 10%, depending on such things as temperature, barometric pressure, humidity and elevation above sea level.

Air Flow Rate: Fan output at the maximum setting on the variable speed control was less than in the single speed direct mode (FIGURE 3) due to the voltage drop created by the variable speed control. This resulted in a corresponding reduction in fan speed. Reducing the fan speed, greatly reduced the air flow rate for a given static pressure². For example, at a static pressure of 0.125 in wg (31.1 Pa), reducing the speed from maximum to mid range to minimum setting, reduced the air flow rate from 4760 cfm (2250 L/s) to 2570 cfm (1210 L/s) to 405 cfm (191 L/s) respectively.

Air flow rates at typical levels of operation (i.e. static pressure) are given in TABLE 1. The manufacturer provided fan performance data for the single speed, two speed and variable speed modes at 0, 0.10, 0.125 and 0.25 in wg (0, 24.9, 31.1 and 62.3 Pa) static pressure. Ventilation fans are often rated on their output at a static pressure of 0.125 in wg (31.1 Pa). The manufacturer's rated air flow rate at 0.125 in wg (31.1 Pa), in the single speed mode, was 4320 cfm (2039 L/s). PAMI's measured flow rate at the same conditions was 5000 cfm (2360 L/s) or 16% greater than the manufacturer's rating.

Power Consumption: Power consumption is the amount of energy (kWh) used by the fan motor. These numbers can be used directly to determine fan operating costs. For typical levels of static pressure (TABLE 1), the power consumption varied from 0.390 to 0.422 kWh in the single speed direct mode, from 0.405 to 0.445 kWh at maximum speed, from 0.398 to 0.406 kWh at mid range and from 0.276 to 0.282 kWh at minimum speed. The maximum amperage drawn by the motor was 1.8 amps, which was greater than the rated motor amperage of 1.56 amps. The shaded zone in FIGURE 3 illustrates the point of operation at which the rated amperage was exceeded. Prolonged operation in excess of the rated amperage could reduce motor life.

Total Efficiency: Total efficiency is the ratio of air horsepower over the input power. Air horsepower is dependent upon the air flow rate and corresponding total pressure. For typical levels of operation when using the variable speed control, the total efficiency TABLE 1) ranged from 30 to 36% at maximum speed, 9 to 14% at mid range and 2 to 3% at minimum speed. The total efficiency at maximum fan speed in the single speed direct mode at a static pressure of 0.125 in wg (31.1 Pa) was 40%.

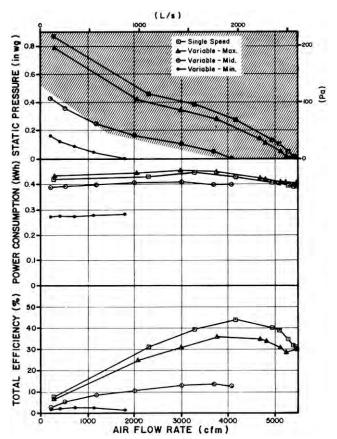


FIGURE 3. Danor Pleasantaire Model SD24-FVX Fan Performance Curves in the Single Speed Mode and at Three Speed Settings in the Variable Speed Mode.

EASE OF OPERATION

Maintenance: The motor and fan was easily removed. This made for easy access to clean the housing and fan blades. Regularly scheduled cleaning and maintenance will ensure longer motor life and optimum performance.

OPERATOR SAFETY

The optional inlet guard grill was not provided but a caution sticker was supplied that stated the fan be mounted at least 8 ft (2.4 m) above the floor or grade level in order to meet CSA standards. The motor was a totally enclosed unit and presented no safety hazards. The model SD24-FVX was CSA approved.

The noise level of the model SD24-FVX, at a distance of 4.9 ft (1.5 m) from the centre of the fan discharge, while operating at a 0.125 in wg (31.1 Pa) static pressure, was 74 dB(A). Higher noise levels could be expected if the fan was operated in the vicinity of other buildings. The model SD24-FVX falls within range 3 of the PAMI noise level ,range classification (APPEN-DIX II). The noise level produced by this fan can be considered annoying and be detrimental to hearing and operator performance under continuous exposure. Ear protection should be considered if working near the fan for prolonged periods.

OPERATOR'S MANUAL

There was no operator's manual supplied. It is recommended that the manufacturer supply a detailed manual containing illustrations and information on general operation, installation, maintenance, rated performance, safety aspects and trouble shooting.

¹Standard air is air with a density of 0.075 lbm/ft³ (1.2 kg/m³) which occurs at 68°F (20°C), 50% relative humidity and a barometric pressure of 29.92 in Hg (101.325 kPa).

²Static pressure is a measure of the pressure difference between the pressure inside the building and the pressure on the outside of the building. Static pressure is usually expressed in inches of water gauge (in wg) or Pascals (Pa).

APPENDIX I

SPECIFICATIONS

MAKE: Pleasantaire MODEL: SD24-FVX 0585 SERIAL NUMBER:

Canarm Limited MANUFACTURER:

2157 Parkedale Avenue Brockville, Ontario

K6V 5V6

OVERALL DIMENSIONS:

- housing and flange width 29.3 in (745 mm) - housing width 26.75 in (679 mm) - housing and flange height 29.3 in (745 mm) 26.75 in (679 mm) - housing height - housing depth 16.6 in (422 mm) (motor included) 24.25 in (616 mm) - housing diameter

IMPELLERS:

- diameter

24 in (610 mm)

- number of blades 17° - blade angle

47 lb (21 kg) WEIGHT:

MOTOR NAMEPLATE DATA:

Franklin Electric of Canada Ltd. make

1531460400 model Enclosure TE cat. no. frame 56

code (KVA) С A85 code (DATE) 1140 rpm 1.0 service factor 40°C ambient temperature rise 230 V volts amps 1.56 A phase sinale cycles 60 Hz

0.33 hp (249 W) horsepower

APPENDIX II

NOISE LEVEL RANGES

RANGE	SOUND LEVEL (dBA)	COMMENTS
1	up to 45	Tolerable, low level background noise.
2	45 to 60	Dominating background noise that would interfere with normal conversation.
3	60 to 85	Could be annoying and be detrimental to hearing and operator performance under long-term continuous exposure. Ear protection should be considered.
4	over 85	Could damage hearing, depending on level and exposure time. Ear protection is definitely recommended.

APPENDIX III

CONVERSION TABLE

= litres/second (L/s) cubic feet/minute (cfm) x 0.472 = watts (W) horsepower (hp) x 745.7 = millimetres (mm) inches (in) x 25.4 = pascals (Pa) inches water gauge (in wg) x 249.1 = kilograms (kg) pounds (lb) x 0.45

SUMMARY CHART DANOR PLEASANTAIRE MODEL SD24-FVX **VENTILATION FAN**

RETAIL PRICE: \$299.00

(September, 1985, f.o.b. Saskatoon)

FAN DESCRIPTION: 24 in (610 mm) propeller fan, variable speed, direct drive, 0.33 hp

(249 W) 230 V electric motor.

FAN SPEED:

1125 to 1136 rpm - single speed - variable speed 489 to 1103 rpm

EFFICIENCY RANGE:

31 to 44% single speed 2 to 36%

variable speed

EFFICIENCY AT 0.125 in wg (31.1 Pa): - single speed

AIR FLOW RATE:

- range

405 to 5500 cfm (191 to 2600 L/s) 5000 cfm (2360 L/s) at single speed - at 0.125 in wg (31.1 Pa)

POWER CONSUMPTION: 0.276 to 0.445 kWh

optional inlet guard available OPERATOR SAFETY:

CSA approved

noise level -- 74 dB(A) at 4.9 ft (1.5

m) from fan discharge

OPERATOR'S MANUAL: None provided



3000 College Drive South Lethbridge, Alberta, Canada T1K 1L6 Telephone: (403) 329-1212

FAX: (403) 329-5562

http://www.agric.gov.ab.ca/navigation/engineering/ afmrc/index.html

Prairie Agricultural Machinery Institute

Head Office: P.O. Box 1900, Humboldt, Saskatchewan, Canada S0K 2A0 Telephone: (306) 682-2555

Test Stations:

P.O. Box 1060 P.O. Box 1150

Portage la Prairie, Manitoba, Canada R1N 3C5 Humboldt, Saskatchewan, Canada S0K 2A0

Telephone: (204) 239-5445 Telephone: (306) 682-5033 Fax: (204) 239-7124 Fax: (306) 682-5080