
Printed: March 1984 Tested at: Lethbridge ISSN 0383-3445 Group 5i

347

EVALUATION REPORT



Koenders Model KV20 Ventilation Fan

A Co-operative Program Between



KOENDERS MODEL KV20 VENTILATION FAN

MANUFACTURER AND DISTRIBUTOR:

Koender's Sales & Service Box 171 Englefeld, Sask, S0K 1N0

RETAIL PRICE:

\$200.00 (March 1984, f.o.b. Lethbridge, Alberta, complete with optional shutter).

SUMMARY OF RESULTS

SETTING	STATIC PRESSURE in wg (Pa)		AIR FLOW RATE cfm (L/s)		INPUT POWER hp (W)		TOTAL EFFICIENCY %	FAN SPEED
	in wg				hp			rpm
Single	0	(0)	4260	(2010)	0.57	(427)	25	1700
Speed	0.05	(12.5)	4180	(1970)	0.58	(435)	26	1697
	0.10	(24.9)	4020	(1900)	0.60	(447)	29	1692
	0.125	(31.1)	3940	(1860)	0.61	(453)	30	1690
	0.25	(62.3)	3550	(1680)	0.63	(467)	33	1685
Variable	0	(0)	4220	(1990)	0.56	(418)	25	1680
Maximum	0.05	(12.5)	4110	(1940)	0.57	(425)	26	1677
	0.10	(24.9)	3950	(1860)	0.58	(435)	29	1672
	0.125	(31.1)	3870	(1830)	0.59	(440)	29	1670
	0.25	(62.3)	3460	(1630)	0.62	(459)	32	1660
Variable	0	(0)	3750	(1770)	0.50	(370)	19	1478
Mid	0.05	(12.5)	3520	(1660)	0.52	(385)	20	1455
Range	0.10	(24.9)	3320	(1570)	0.53	(394)	21	1439
	0.125	(31.1)	3200	(1510)	0.53	(397)	21	1431
	0.25	(62.3)	2630	(1240)	0.56	(415)	22	1402
Variable	0	(0)	2500	(1180)	0.35	(261)	8	970
Minimum	0.05	(12.5)	2110	(995)	0.38	(282)	8	943
	0.10	(24.9)	1660	(783)	0.38	(286)	8	891
	0.125	(31.1)	1440	(682)	0.39	(294)	7	892
Single	0	(0)	4240	(2000)	0.58	(432)	24	1699
Speed	0.05	(12.5)	4160	(1960)	0.59	(439)	25	1696
with	0.10	(24.9)	3990	(1880)	0.60	(451)	28	1691
Shutter	0.125	(31.1)	3900	(1840)	0.61	(455)	29	1689
	0.25	(62.3)	3460	(1630)	0.63	(471)	31	1683

TABLE 1. Koenders Model KV20 Fan Performance at Typical Levels of Operation

RECOMMENDATIONS

It is recommended that the manufacturer consider:

- 1. Supplying fan performance data over a complete range of static pressures.
- 2. Supplying an optional inlet guard grill to meet CSA standards.
- Modifying the motor mounts to adequately secure the motor in the proper position.
- Supplying a detailed operator's manual containing illustrations and information on general operation, installation, maintenance, rated performance, safety aspects and trouble shooting.

Senior Engineer: E.H. Wiens

Project Engineer: R.P. Atkins

THE MANUFACTURER STATES THAT

With regard to recommendation number:

- 1. This information will be provided in the future.
- 2. We will consider making inlet guard grills available, as an option, in the future.
- 3. On all new fans, a heavier gauge material will be used for the motor mounts.
- 4. Operating instructions will be provided in the future.

GENERAL DESCRIPTION

The Koenders model KV20 ventilation fan is a 19.75 in (502 mm) diameter variable speed, direct drive, propeller type axial flow fan. It is primarily used in livestock and poultry barns as an exhaust fan located in tile wall.

The Koenders model KV20 is a flush mounted unit equipped with an inlet bell, variable speed control, and optional shutter. An insulated door and air tube are available as options, but were not supplied with the fan. The six blade propeller and hub are made of aluminum and are mounted directly on the 0.5 hp (373 W), single phase 115/230V electric motor. The housing and motor mounts are constructed of galvanized sheet metal. The variable speed control is a light dimmer switch which is adjusted manually to vary the speed.

FIGURE 1 shows the location of major components while detailed specifications are given in APPENDIX 1.




FIGURE 1. Koenders Model KV20 Fan: (1) Motor Mounts, (2) Mounting Flange, (3) Propeller, (4) Inlet Bell.

SCOPE OF TEST

The Koenders model KV20 fan was tested in the inlet chamber setup (FIGURE 2) in accordance with test procedures developed by the Machinery Institute. The intent was to determine the performance of the fan in terms of air flow rate, static pressure, input power and total efficiency.

Fan performance was determined at 115V in both the variable and the single speed mode. With the variable speed control, fan performance was determined at the maximum setting, the mid-range setting and the minimum setting. The minimum setting was established by reducing the fan speed to the point where a static pressure of 0.125 in wg (31.1 Pa) could be obtained. The variable speed control supplied tended to overheat and cut out at higher static pressures or at reduced fan speeds. Another variable speed control was purchased, with cooling fins, to overcome this problem.

The effect of the shutter on fan performance was determined in the single speed mode only.

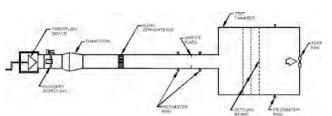


FIGURE 2. Schematic of Fan Test Apparatus - Inlet Chamber Setup.

RESULTS AND DISCUSSION

FAN PERFORMANCE

All fan performance results in this report are given at standard air¹ conditions so that direct comparisons can be made with other fan test reports. Fan performance under actual operating conditions could differ from these results by up to 10%, depending on such things as temperature, barometric pressure, humidity and elevation above sea level.

Air Flow Rate: Fan output in both the single speed mode and at the maximum setting in the variable speed mode were similar (FIGURE 3). Reducing the fan speed, greatly reduced the air flow rate for a given static pressure². For example, at a static pressure of 0.125 in wg (31.1 Pa), reducing the speed from maximum to mid-range to minimum settings, reduced the air flow rate from 3870 cfm (1830 L/s) to 3200 cfm (1510 L/s) to 1660 cfm (783 L/s) respectively. At higher static pressures the reductions are even larger.

Air flow rates at typical levels of operation (i.e. static pressure) are given in TABLE 1. Livestock building ventilation fans are often rated on their output at a static pressure of 0.125 in wg (31.1 Pa). PAMI's measured flow rate at this condition in the single speed mode was 3940 cfm (1860 L/s). There was no manufacturer's performance information provided. Since building ventilation design is possible over a range of static pressures, it is recommended that, for fan selection purposes, the manufacturer include a table or curve of air flow rates over a complete range of static pressures.

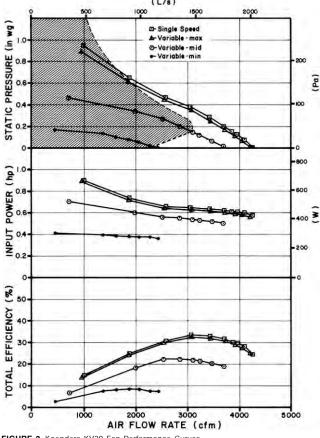


FIGURE 3. Koenders KV20 Fan Performance Curves.

Power Requirements: The power required to run the fan depended on fan speed and static pressure. For typical levels of static pressure (TABLE 1), the input power varied from 0.56

to 0.62 hp (418 to 459 W) at maximum speed, from 0.5 to 0.56 hp (370 to 415 W) at mid-range and from 0.35 to 0.39 hp (216 to 294 W) at minimum speed. The rated amperage of the motor was 5 amps. The shaded zone in Figure 3 illustrates operation levels where the rated motor amperage was exceeded. Current draw up to 6.47 amps occurred at higher static pressures. Prolonged operation in excess of the rated amperage will reduce motor life.

Total Efficiency: Total efficiency is the ratio of air horsepower over the input power. Air horsepower is dependent upon the air flow rate and corresponding total pressure. For typical levels of operation (i.e. static pressure), the total efficiency (TABLE 1) ranged from 25 to 32% at maximum speed, 19 to 22% at mid-range and 7 to 8% at minimum speed. The total efficiency at maximum fan speed and a static pressure of 0.125 in wg (31.1 Pa) was 29%.

Effect of Shutter: The optional shutter was installed on the outlet side of the fan (FIGURE 4) to determine the effect on fan output. Using the shutter reduced the air flow rate very little (FIGURE 5) over the typical range of operation. For example, at a static pressure of 0.125 in wg (31.1 Pa), the shutter reduced the air flow rate from 3940 cfm (1860 L/s) to 3900 cfm (1840 L/s) (TABLE 1). The efficiency was in turn reduced from 30 to 29%. Because of the shutter's very light construction there was a minimal effect on air flow rates. This, however, could be a disadvantage if the fan and shutter were operated under windy outdoor conditions. Additional protection such as a discharge hood may be required to ensure proper operation of the shutter. The use of other control devices such as louvres, dampers, screens, and hoods would also reduce air flow rates by varying amounts. The use of such control devices have to be taken into consideration when designing a ventilation system.




FIGURE 4. Shutter Located on Fan Discharge.

EASE OF OPERATION

Maintenance: No maintenance instructions were supplied. The absence of a protective inlet guard grill (see below) allowed easy access for fan cleaning.

OPERATOR SAFETY

There was no inlet guard grill provided. There was a caution sticker supplied that stated the fan be mounted at least 8 ft (2.4 m) above the floor or grade level. Because many wall mounted fans are mounted less than 8 ft (2.4 m) above the floor or grade level it is recommended that the manufacturer consider supplying an optional inlet guard grill that meets CSA standards.

It was observed that the motor mounts (FIGURE 6) did not adequately secure the motor in position. The motor mounts consisted of five sheet metal brackets that bolted together around the circumference of the motor casing. The brackets generally did not hold the motor securely, which resulted in excessive motor vibration and creeping of the motor out of its mounts. It was also unclear where the motor was supposed to be positioned with respect to the housing and motor mounts. It is recommended that the manufacturer consider modifying the motor mounts to adequately secure the motor.

¹Standard air is air with a density of 0.075 lbm/ft³ (1.2 kg/m³) which occurs at 68°F (20°C), 50% relative humidity and a barometric pressure of 29.92 in Hg (101.325 kPa).

²Static pressure is a measure of the pressure difference between the pressure inside the building and the pressure on the outside of the building. Static pressure is usually expressed in inches of water gauge (in wg) or Pascals (Pa).

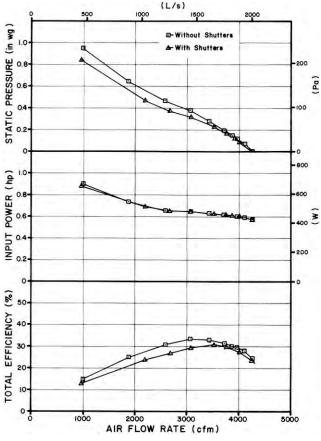


FIGURE 5. Effect of Shutter on Koenders KV20 Fan Performance when Operated in the Direct Mode.




FIGURE 6. Inadequate Mounting of Motor.

The noise level³ of the Koenders KV20, while operating at a 0.125 in wg (31.1 Pa) static presure, was 80 db(A). Higher noise levels could be expected if the fan was operated in the vicinity of other buildings. The Koenders KV20 falls within range 3 of the PAMI noise level range classification (APPENDIX II). The noise level produced by this fan can be considered annoying and be detrimental to hearing and operator performance under continuous exposure. Ear protection should be considered if working near the fan for prolonged periods.

OPERATOR'S MANUAL

There was no operator's manual supplied. It is recommended that the manufacturer supply a detailed manual containing illustrations and information on general operation,

³PAMI Test Procedures for Determing Fan Noise Level.

installation, maintenance, rated performance, safety aspects and trouble shooting.

MAKE: Koend MODEL: KV20 SERIAL NUMBER: 22983 MANUFACTURER: Koend P.O. B Englef SOK 11 OVERALL DIMENSIONS: - housing width 24 in - housing depth 24 in - housing depth 13 in - housing diameter 20.1 in PROPELLER: - diameter 19.75						
MAKE: Koend MODEL: KV20 SERIAL NUMBER: 22983 MANUFACTURER: Koend P.O. B Englef SOK 11 OVERALL DIMENSIONS: - housing width 24 in - housing deight 24 in - housing deight 24 in - housing deight 24 in - housing deight 24 in - housing diameter 20.1 in PROPELLER: - diameter 19.75 - hub diameter 5.25 i - number of blades 6 - blade angle 24° WEIGHT: As a lub MOTOR NAMEPLATE DATA: - make beeson - model A4P17 - frame R48Y - class B - type PN - duty air ow - rpm 1625						
MODEL: KV20 SERIAL NUMBER: 22983 MANUFACTURER: Koend P.O. B Englef SOK 11 OVERALL DIMENSIONS: - housing width 24 in - housing depth 13 in - housing depth 13 in - housing diameter 20.1 in PROPELLER: - diameter 19.75 - hub diameter 5.25 i - number of blades 6 - blade angle 24° WEIGHT: 45.3 lb MOTOR NAMEPLATE DATA: - make beeson - model A4P17 - frame R48Y - class B - type PN - duty air ove - rpm 1625	SPECIFICATIONS					
SERIAL NUMBER: 22983 MANUFACTURER: Koend P.O. B Englef SoK 11 OVERALL DIMENSIONS: - housing width 24 in - housing depth 13 in - housing diameter 20.1 in PROPELLER: - diameter 19.75 - hub diameter 5.25 i - number of blades 6 - blade angle 24° WEIGHT: 45.3 lb MOTOR NAMEPLATE DATA: - make beeson - model A4P17 - frame R48Y - class B - type PN - duty air ove - rpm 1625	ers					
MANUFACTURER: Koend P.O. B Englef SOK 11 SOK 11 OVERALL DIMENSIONS: - - housing width 24 in - housing height 24 in - housing depth 13 in - housing diameter 20.1 in PROPELLER: - - diameter 5.25 i - hub diameter 5.25 i - number of blades 6 - blade angle 24° WEIGHT: 45.3 lb MOTOR NAMEPLATE DATA: - - make beeson - model A4P17 - frame R48Y - class B - type PN - duty air ow - rpm 1625						
P.O. B Englef SOK 11 OVERALL DIMENSIONS: - housing width 24 in - housing depth 24 in - housing depth 13 in - housing diameter 20.1 in PROPELLER: - diameter 5.25 i - number of blades 6 - blade angle 24° WEIGHT: 45.3 lb MOTOR NAMEPLATE DATA: - make beeson - model A4P17 - frame R48Y - class 8 - type PN - duty air ove - rpm 1625						
 housing width 24 in housing height 24 in housing depth 13 in housing diameter 20.1 in PROPELLER: diameter 19.75 hub diameter 5.25 i number of blades 6 blade angle 24° WEIGHT: 45.3 lb MOTOR NAMEPLATE DATA: make beeson model A4P17 frame R48Y class B type PN duty air ove rpm 1625 	eld, Sask.					
 housing height housing depth housing depth 13 in housing diameter 20.1 in PROPELLER: diameter 19.75 hub diameter 5.25 i number of blades blade angle 24° WEIGHT: Motor NAMEPLATE DATA: make beeson model A4P17 frame R48Y class type ype duty air ove rpm 1625 						
PROPELLER: - diameter 19.75 - hub diameter 5.25 i - number of blades 6 - blade angle 24° WEIGHT: 45.3 lb MOTOR NAMEPLATE DATA: - make beesor - model A4P17 - frame R48Y - class B - type PN - duty air ove - rpm 1625	(610 mm) (610 mm) (330 mm) (511 mm)					
- diameter 19.75 - hub diameter 5.25 i - number of blades 6 - blade angle 24* WEIGHT: 45.3 lb MOTOR NAMEPLATE DATA: - make beesor - model A4P17 - frame R48Y - class B - type PN - duty air ove - rpm 1625						
MOTOR NAMEPLATE DATA: - make beesor - model A4P17 - frame R48Y - class B - type PN - duty air ove - rpm 1625	in (502 mm) n (133 mm)					
- make beesor - model A4P17 - frame R48Y - class B - type PN - duty air ove - rpm 1625	(20.6 kg)					
- model A4P17 - frame R48Y - class B - type PN - duty air ove - rpm 1625						
- ambient temperature rise 40°C - volts 115/23 - amps 5/2.5 a - phase 1 - cycles 60 Hz - horsepower 0.5 hp	NZ6A Pr					

APPENDIX II					
NOISE LEVEL RANGES					
RANGE	SOUND (dBA)	COMMENTS			
1	up to 45	Tolerable, low level background noise.			
2	45 to 60	Dominating background noise that would interfere with normal conversation.			
3	60 to 85	Could be annoying and be detrimental to hearing and operator performance under long-term continuous exposure. Ear protection should be considered.			
4	over 85	Could damage hearing, depending on level and exposure time. Ear protection is definitely recommended.			

	NDIX III ION TABLE
cubic feet/minute (cfm) x 0.472 horsepower (hp) x 745.7 inches (in) x 25.4 inches water gauge (in wg) x 249.1 pounds (lb) x 0.45	 litres/second (L/s) watts (W) millimeters (mm) pascals (Pa) kilograms (kg)

SUMMARY CHART KOENDERS MODEL KV20 VENTILATION FAN

RETAIL PRICE:	\$200.00		
	(March, 1984, f.o.b. Lethbridge)		
FAN DESCRIPTION:	19.75 in (502 mm) propeller fan,		
	direct drive 0.5 hp (373 W) electric		
	motor		
FAN SPEED:			
- single speed	1685 to 1700 rpm		
- variable	891 to 1680 rpm		
EFFICIENCY RANGE:			
- without shutter	25 to 33%		
- with shutter	24 to 31%		
EFFICIENCY AT 0.125 in wg (31 I	Pa):		
- without shutter	30%		
- with shutter	29%		
AIR FLOW RATE:			
- range	1440 to 4260 cfm (682 to 2010 L/s)		
- at 0.125 in wg (31 Pa)	3940 cfm (1860 L/s) without shutter		
	and 3900 cfm (1840 L/s) with shutter		
INPUT POWER:	0.57 to 0.63 hp (427 to 471 W)		
OPERATOR SAFETY:	no inlet guard provided		
	CSA approved		
	noise level 80 dB(A)		
OPERATOR'S MANUAL:	none supplied		



3000 College Drive South Lethbridge, Alberta, Canada T1K 1L6 Telephone: (403) 329-1212 FAX: (403) 329-5562 http://www.agric.gov.ab.ca/navigation/engineering/ afmrc/index.html

Prairie Agricultural Machinery Institute

Head Office: P.O. Box 1900, Humboldt, Saskatchewan, Canada S0K 2A0 Telephone: (306) 682-2555

Test Stations: P.O. Box 1060 Portage la Prairie, Manitoba, Canada R1N 3C5 Telephone: (204) 239-5445 Fax: (204) 239-7124

P.O. Box 1150 Humboldt, Saskatchewan, Canada S0K 2A0 Telephone: (306) 682-5033 Fax: (306) 682-5080

This report is published under the authority of the minister of Agriculture for the Provinces of Alberta, Saskatchewan and Manitoba and may not be reproduced in whole or in part without the prior approval of the Alberta Farm Machinery Research Centre or The Prairie Agricultural Machinery Institute.